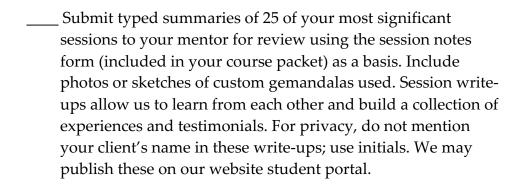
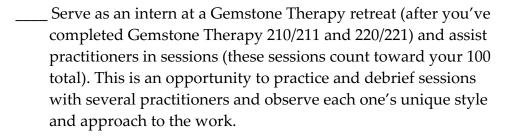
CHECKLIST

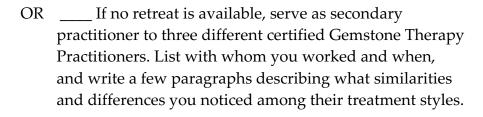
Use this checklist to keep track of your progress. When you have completed the criteria, mail or email your completed assignments and all your paperwork in one complete package, to your GTI mentor.

ENROLLMENT	
Date of enrollm	nent:
Goal: Date to co	omplete Level 2 training:
Date of comple	tion of requirements:
GEM LEVEL 2 TR	AINING REQUIREMENTS
will	end Gemstone Therapy 210 and 220 workshops, where you l learn the eight protocols and receive mentor support, or aplete the online equivalents listed below.
	monstrate proficiency in the following nine Gemstone crapy protocols:
1.	Advanced Energy Clearing at Levels of Manifestation (GEM 222)
2.	Spectrum Balancing Chakras (GEM 223)
	Chakra Evaluation, Assessment, and Correction with Gemstone Therapy (GEM 224)
4.	Gemstone Therapy for Your Relationships (GEM 225)
5.	Gemstone Therapy for Partners (GEM 226)
6.	Target Area Protocol (GEM 227)
7.	Condition Placement Protocol (GEM 228)
8.	Belief Renewal Protocol (GEM 229)
9.	Systems of the Body Protocol (GEM 230)
sess pro	in proficiency in these protocols by performing 100 sions, 10 of each protocol and an additional 10 of any tocol. You may do more than 100 sessions if you feel you
nee	d extra practice to gain proficiency in one or more of them.

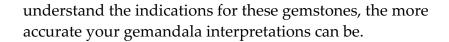
- Students may count sessions given during their 200-level workshops and when they serve as an intern at a retreat.
- Students may count sessions in which they serve as secondary practitioner with another Gemstone Therapy Practitioner or Level 2 student.
- Sessions must be performed for at least 25 different clients, 10 of whom may be animals.
- List your 100 sessions on the summary sheet provided in your course packet and submit a copy to your mentor when completed.
- GTI-certified Diamond Therapy Practitioners need only perform 10 each of the eight protocols, for a total of 80 sessions.







	ropportunity to learn the work from a rive. Choose one of the following:
	teaching assistant for a GTI workshop, e instructor per TA guidelines.
Therapy to	or PowerPoint presentation about Gemstone a group at an expo, wholistic chamber of or other location.
* *	e Gemstone Therapy Institute with a project promote the work, based on your talents and
· ·	capy program for yourself based on your oncerns. See program details in your course ements.
-	Level 1 and 2 student coaching calls in order e supported by the Gemstone Therapy
textbook abundar anatomy of each its supraphysical particular, comm	with internal physical anatomy using a good at with illustrations. Knowing what the major system looks like is important because counterpart appears nearly identical. In it to memory the general appearance of blood aries, lymph vessels, and nerves.
session anecdotes with the gemston answer questions (see above requir	toring sessions. Please come with questions, and summaries, and personal experiences es that you'd like to discuss. Your mentor can, help you design your self-therapy program ement), debrief a challenging session, or the quizzes that come with each of the nine
	y the 50 gemstones listed below and describe its or characteristics of each. The better you



- When you've completed the above requirements, gather them into a single packet and email or mail to your mentor (per your mentor's preference) this completed Level 2 packet, including your 25 type-written session summaries, the summary sheet of the 100 Gemstone Therapy practice sessions, and your self-therapy project.
- Receive a passing evaluation on the final in-person practical exam.
 - Your final examination will be in person. It will last about three hours. During this time, you will be asked questions on any of the material covered in the Level 1 and 2 training.
 - In addition, you will also be asked to perform a Gemstone Therapy session on your exam proctor.
 - Payment of \$350 includes the exam, follow-up debriefing, and a diploma if you pass.

Level 2 Gemstones

The following is a list of the gemstones you will be asked to identify in order to complete Level 2 Practitioner training. The better you understand the indications for these gemstones, the more accurate your gemandala interpretations can be.

- 1. Apatite
- 2. Australian Opal
- 3. Azurite-Malachite
- 4. Black Rhodonite
- 5. Bloodstone
- 6. Blue Chalcedony
- 7. Blue Flash Moonstone
- 8. Blue Sapphire
- 9. Blue Topaz
- 10. Blue Tourmaline
- 11. Blue-Green Fluorite
- 12. Carnelian
- 13. Charoite
- 14. Citrine
- 15. Clear Topaz
- 16. Dumortierite
- 17. Emerald
- 18. Gray Moonstone
- 19. Green Nephrite Jade
- 20. Indigo
- 21. Lapis Lazuli
- 22. Lavender Fluorite
- 23. Lavender Jade
- 24. Marble
- 25. Orange Sapphire

- 26. Peach Aventurine
- 27. Pearl, Freshwater
- 28. Pink Chalcedony
- 29. Pink Sapphire
- 30. Poppy Jasper
- 31. Prehnite
- 32. Purple Tourmaline
- 33. Red Coral
- 34. Red Spinel
- 35. Rhodolite
- 36. Riverstone
- 37. Ruby
- 38. Rutilated Quartz
- 39. Spessartite
- 40. Sugilite
- 41. Tanzanite
- 42. Tektite
- 43. Tsavorite
- 44. Turquoise
- 45. White Beryl
- 46. White Coral
- 47. White Flash Moonstone
- 48. White Jasper
- 49. Yellow Calcite
- 50. Yellow Sapphire

